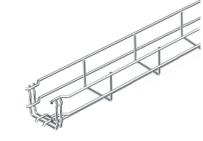
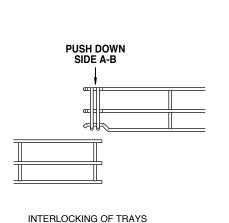
PRODUCT SPECIFICATIONS:

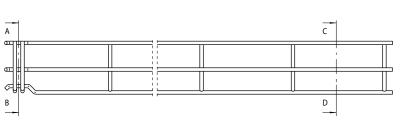
- 1. STANDARD LENGTH 10' [3 m] GRID PATTERN 2" [50 mm] x 2" [55 mm]
- 2. TEMPERATURE CLASS: -45⁰C (-49⁰ F) TO 150⁰C (302⁰ F)
- 3. ALL EXPOSED FABRICATED EDGES ARE TAPERED AT 20⁰

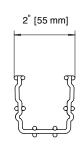
TABLE 1

Part Number	Finish	Weight		
	FIIIISII	Lbs/Ft	Kg/m	
WMGR202S	Electro-Galvanized	0.45	0.67	
WMGR202G	Hot- Dipped Galvanized	0.47	0.70	
WMGR202T	Stainless Steel (304)	0.45	0.67	
WMGR202Z	Stainless Steel (316)	0.45	0.67	

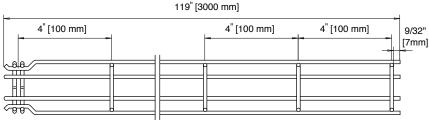




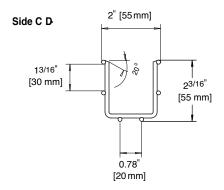




Side A-B



REV. -





THIS DOCUMENT CONTAINS PROPRIETARY INFORMATION AND IS THE PROPERTY OF CHALFANT MANUFACTURING COMPANY THE CONTENTS OF THIS DOCUMENT SHALL NOT BE DISCLOSED, COPIED AND OR PUBLISHED WITHOUT THE WRITTEN CONSENT OF CHALFANT MANUFACTURING COMPANY. ©

FILENAME:			
CDWMGR202S		CHALFANT 50 Pearl Rd, Brunswick, OH. 44212	
SCALE: AS NOTED			
DRAWN: J.A.B	01/17/11	Phone: (800) 365-0228 Fax:(330) 273-814 www.chalfantcabletray.com	
APPROVED: -	C.D.: 0053	PART NO. : AS IN TABLE	

SHEET 1 OF 1

2" x 2" **WIRE MESH CABLE TRAY**

DRAWING NO.: WMGR202S